Flexible Scheduling of Distributed Analytic Applications

Francesco Pace*, Daniele Venzano*, Damiano Carra[†] and Pietro Michiardi*

*Data Science Department, Eurecom, Biot Sophia-Antipolis, France

[†]Computer Science Department, University of Verona, Verona, Italy

Email: *{name.surname}@eurecom.fr, [†]damiano.carra@univr.it

Abstract—This work addresses the problem of scheduling user-defined analytic applications, which we define as high-level compositions of frameworks, their components, and the logic necessary to carry out work. The key idea in our application definition, is to distinguish classes of components, including rigid and elastic types: the first being required for an application to make progress, the latter contributing to reduced execution times. We show that the problem of scheduling such applications poses new challenges, which existing approaches address inefficiently.

Thus, we present the design and evaluation of a novel, flexible heuristic to schedule analytic applications, that aims at high system responsiveness, by allocating resources efficiently. Our algorithm is evaluated using trace-driven simulations, with large-scale real system traces: our flexible scheduler outperforms a baseline approach across a variety of metrics, including application turnaround times, and resource allocation efficiency.

We also present the design and evaluation of a full-fledged system, which we have called Zoe, that incorporates the ideas presented in this paper, and report concrete improvements in terms of efficiency and performance, with respect to prior generations of our system.

I. Introduction

The last decade has witnessed the proliferation of numerous distributed frameworks to address a variety of large-scale data analytics and processing projects. First, MapReduce [1] has been introduced to facilitate the processing of bulk data. Subsequently, more flexible tools, such as Dryad [2], Spark [3] and Naiad [4], to name a few, have been conceived to address the limitations and rigidity of the MapReduce programming model. Similarly, specialized libraries [5] and systems like TensorFlow [6] have seen the light to cope with large-scale machine learning problems. In addition to a fast growing ecosystem, individual frameworks are driven by a fast-pace development model, with new releases every few months, introducing substantial performance improvements. Since each framework addresses specific needs, users are left with a wide choice of tools and combination thereof, to address the various stages of their projects.

The context depicted above has driven a lot of research [7]–[19] in the area of resource allocation and scheduling, both from academia and the industry. These efforts materialize in cluster management systems that offer simple mechanisms for users to request the deployment of the framework they need. The general underlying idea is that of sharing cluster resources among a heterogeneous set of frameworks, as a response to static partitioning, which has been dismissed for

it entails low resource utilization [7]–[9]. Existing systems divide the resources at different levels. Some of them, e.g. Mesos and YARN, target *low-level* orchestration of distributed computing frameworks: to this aim, they require non-trivial modifications of such frameworks to operate correctly. Others, e.g. Kubernetes [20] and Docker Swarm [21], focus on provisioning and deployment of containers, and are thus oblivious to the characteristics of the frameworks running in such containers. To the best of our knowledge, no existing tool currently addresses the problem of scheduling analytic applications as a whole, leveraging the intrinsic properties of the frameworks such applications use, but without requiring substantial modification of such frameworks.

The endeavor of this paper is to fill the gap that exists in current approaches, and *raise the level of abstraction* at which scheduling works. We introduce a general and flexible definition of *applications*, how they are composed, and how to execute them. For example, a user application addressing the training of a statistical model involves: a user-defined program implementing a learning algorithm, a framework (e.g., Spark) to execute such a program together with information about its resource requirements, the location for input and output data and possibly hyper-parameters exposed as application arguments. Users should be able to express, in a simple way, how such an application must be packaged and executed, submit it, and expect results as soon as possible.

We show that scheduling such applications represents a departure from what has been studied in the scheduling literature, and present the design of a new algorithm to address the problem. A key insight of our approach is to exploit the properties of the frameworks used by an application, and distinguish their components according to classes, core and elastic: the first being required for an application to produce work, the latter contributing to reduced execution times. Our heuristic focuses cluster resources to few applications, and uses the class of application components to pack them efficiently. Our scheduler aims at high cluster allocation and a responsive system. It can easily accommodate a variety of scheduling policies, beyond the traditional "first-come-first-served" or "processor sharing" strategies, that are currently used by most existing approaches. We study the performance of our scheduler using realistic, large-scale workload traces from Google [22] [23], and show it consistently outperforms the existing baseline approach which ignores component classes: application turnaround times are

more than halved, and queuing times are drastically reduced. This induces fewer applications waiting to be served, and increases resource allocation up to 20% more than the baseline.

Finally, we present a full-fledged system, called Zoe, that schedules analytic applications according to our original algorithm and that can use sophisticated policies to determine application priorities. Our system exposes a simple and extensible configuration language that allows application definition. We validate our system with real-life experiments, and report conspicuous improvements when compared to a baseline scheduler, when using a representative workload: median turnaround times are reduced by up to 37% and median resource allocation is 20% higher.

In summary, the contributions of our work are as follows:

- We define, for the first time, a high-level construct to represent analytic applications, focusing on their heterogeneity, and their end-to-end life-cycle;
- We establish a new scheduling problem, and propose a flexible heuristic capable of handling heterogeneous requests, as well as a variety of scheduling policies, with the ultimate objective of improving system responsiveness under heavy loads;
- We evaluate our scheduling policy using realistic, largescale workload traces and show it consistently outperforms the baseline approach;
- We build a system prototype which materializes the ideas
 of analytic applications and their scheduling. Our system
 has been in use for over one year, serving a variety of
 analytic application workloads. Using our new heuristic,
 we were able to achieve substantial improvements in
 terms of system responsiveness and cluster allocation.

This paper is organized as follows. We define analytic applications, give examples and formulate our problem statement in Section II. We describe our flexible scheduling heuristic, in Section III, which we evaluate using simulations in Section IV. The system implementation is described in Section V, and its evaluation is presented in Section VI. Finally, in Section VII and Section VIII we discuss related work and conclude.

II. DEFINITIONS AND PROBLEM STATEMENT

A. Definitions

We define a data analytics **framework** as a set of one or more software **components** (executable binaries) to accomplish some data processing tasks. Distributed frameworks are generally composed by a controller, a master and a number of worker components. Examples of distributed frameworks are Apache Spark [24], Google TensorFlow [25] and MPI [26]. Another example of simple data analytics framework we consider is an interactive Notebook [27].

Distributed frameworks require a *scheduler* to orchestrate their work: they execute *jobs*, each of which consists of one or more *tasks* that run in parallel the same program. Such schedulers operate at the *task level*: they assign tasks to workers, and they are highly specialized to take into account the peculiarities of each framework.

Framework schedulers such as Mesos [7] and Yarn [19] introduce an additional scheduling component to share cluster resources among concurrent frameworks: sharing policies are based on simple variations of Processor Sharing. Similarly, cluster management systems such as Docker Swarm [21] and Kubernetes [20] use a scheduler that assigns resources to generic frameworks. The problem to solve is the efficient allocation of resources by placing framework components and their tasks on cluster machines that satisfy a set of constraints.

We are now ready to define analytics applications, which are the elements we schedule in our work. Our main objective is to raise the level of abstraction by manipulating an abstract entity encompassing one or more analytics frameworks, their components and the necessary logic for them to cooperate toward producing useful work by running user-defined jobs. What sets apart our work from the state of the art is that our scheduler takes into account the notion of component classes, which allows modeling the specificity of each framework. We have found two distinct component classes to be sufficient to model existing analytic frameworks: thus, framework components either belong to a core or to an elastic class. Core components are compulsory for a framework to produce useful work; elastic components, instead, optionally contribute to a job, e.g. by decreasing its runtime. Consider, for example, Spark. To produce work, it needs some core components: a controller (the spark client running the DAG scheduler), a master (in a standalone deployment), and one worker (running executors). We treat additional workers as elastic components. An alternative example is an application using TensorFlow, which only works with core components: one or more parameter servers and a number of workers. These two frameworks have substantially different runtime behavior: Spark is an elastic framework that can dynamically integrate workers to dispatch tasks. TensorFlow is rigid, and uses only core components to make progress.

To summarize, an application raises the level of abstraction by considering a collection of frameworks and their heterogeneous components as a single abstract entity to schedule and allocate in a cluster of computers.

B. Problem Statement

We now treat the applications defined above as abstract entities that we call *requests*: they include one or more *components*, which belong to a given class, either core or elastic. In the literature, the classical problem of scheduling generic requests to be served by a distributed system has been extensively studied [28]–[30]. Requests composed solely by core components are usually referred to as *rigid*, while requests composed solely by elastic components are referred to as *moldable* (if the assigned resources are decided when the request is served and they do not change for the whole execution) or *malleable* (if the resources can vary during the execution – *e.g.*, in Spark, workers can be added or removed without harming application execution). A key difference with respect to previous work is that we consider *heterogeneous requests*, composed by both core and elastic components.

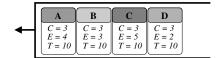
For simplicity of exposition, we assume that system resources can be measured in units, and that there are R available units overall to satisfy the requests. Each request i specifies the amount of units for its core and elastic components, labeled C_i and E_i respectively. Ideally, with enough available resources, a request is allocated all of its components: in this case, we define the service (or execution) time as T_i . The amount of work to satisfy a request is the area of the square $W_i = T_i \times (C_i + E_i)$. More generally, a request is allocated at least $C_i + x_i(t)$ resources, where $0 \le x_i(t) \le E_i$. Then, the service time is $T_i' = \frac{W_i}{C_i + x_i(t)}$. This simple model allows updating the service time T_i' when a scheduling decision modifies $x_i(t)$, by measuring the amount of work accomplished so far, and by computing the remaining amount of work to be done. While more complex models to describe T_i' can be conceived, for example taking into account the multidimensional nature of system resources or different scalability models, our simple approximation doesn't affect the nature of the scheduling problem we are studying. Note also that it is users' responsibility to specify a sensible number of elastic components for their applications.

Essentially, the problem of scheduling the execution of an incoming workload of requests amounts to: i) sorting requests to decide in which order to serve them; ii) allocating distributed resources to requests selected for service. The sorting phase can be solved using naive approaches, e.g. FIFO ordering, or more sophisticated policies, that use request size information. Even more generally, requests can be placed into "pools" and be assigned priorities, to mimic the hierarchical organization of the users, for example. The allocation phase is more tricky: in the abstract, it is a "packing" problem that has to decide how to shape requests being served. Even assuming service times to be known a-priori (e.g., T_i is given as an input), it is well known that the on-line scheduling problem is NP-hard [28]. Therefore, we need to find a suitable heuristic to approximate a solution to the scheduling optimization problem. In our case, it amounts to minimizing the application turnaround times, which is the interval of time between request i submission and its completion. In the context we consider, optimizing the average turnaround time represents a meaningful performance metric, as it caters system responsiveness.

Our scheduling heuristic does not directly take care of data locality constraints. As shown in [31], cloud providers tend to disaggregate compute and storage layers: compute and data nodes can reside on the same host, on different hosts or on different data centers. Next, we motivate our problem with an illustrative example.

Illustrative example. We consider a system with 10 available resource units, and four requests waiting to be served, as shown in Figure 1. Each request needs 3 units for the core components, and different units for the elastic components. For each request, $T_i = 10$. We focus on the allocation phase only and we use the FIFO policy to sort the pending requests.

Given these requests, a traditional, rigid approach to scheduling – which does not make the distinction between



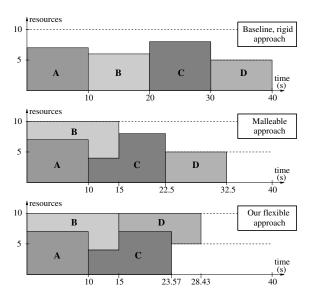


Fig. 1. Illustrative examples of request scheduling: (top) rigid, (middle) malleable, (bottom) flexible approaches.

component classes – assigns all required resources to each request. Since all requests need at least 5 units ($C_i + E_i \geq 5$), and since any pair of requests have an aggregated need that exceeds 10 units, the scheduler serves one request at a time (Figure 1, top): the average turnaround time is 25s. Note that, in this case, backfilling is not possible, i.e., by changing the request serving order, the situation does not change.

Another scheduling approach comes from the literature of malleable job scheduling. The scheduler assigns all the resources to the first request in the waiting line, then assigns the remaining resources (if any) to the next request, and so on, until no more free resources are available. This heuristic has been shown to be close to optimal [29]. Figure 1, middle, illustrates the idea: request B can be served along with request A. When request A has completed, the scheduler first assigns more resources to request B, and then tries to serve the next request. Similarly, when request B has completed, the scheduler first assigns more resources to request C, then attempts at serving request D. However, since request D needs at least $C_i = 3$ units, the scheduler is blocked (note that request C uses 8 units), so request D needs to wait, and some system resources remain unused. The average turnaround time is 20s.

In this work we advocate the need for a new approach to scheduling, which distinguishes component classes. The idea is to exploit the flexibility of elastic components and use system resources more efficiently. Intuitively, a solution to the problems of existing heuristics is to reclaim some resources assigned to elastic components of a running request and assign them to a pending request. This is shown in the bottom of

Figure 1: the scheduler reclaims just one unit from request C so that it can provide 3 units to request D, which are sufficient for starting its core components and produce useful work. With this approach, the average turnaround is 19.25s.

While the above solution seems simple, it poses many challenges: how many units assigned to elastic components can be sacrificed for serving the next request? How many requests should be served concurrently? Should the scheduler focus on core components alone, to make sure many requests are served concurrently? How can scheduling take into account the priorities assigned by the sorting phase?

The last point introduces an additional challenge, related to *preemptive scheduling* policies. If a high priority request arrives, since it is not possible to interrupt core components – for this would kill the request – how can we select and preempt elastic components to accommodate the new request?

Given heterogeneous, composite requests, which are neither rigid, nor malleable (but both), available scheduling heuristics in the literature fall short in addressing the sorting and allocation problems: a new approach is thus truly desirable.

III. A FLEXIBLE SCHEDULING ALGORITHM

A. Design guidelines

We characterize a request by its arrival time, its priority (to decide the order in which the requests should be served), the resources it asks for (core and elastic) and the execution time (in isolation, *i.e.*, when all required resources are granted to the application). Given an incoming workload, our goal is to optimize the sum of the turnaround times τ_i , that is:

$$\min \sum_i \tau_i \Rightarrow \min \sum_i (\mathsf{queuing}_i + \mathsf{execution}_i)$$

The actual execution time depends on the amount of resources assigned over time to the request. Now, recall that the scheduling problem can be broken into sorting and allocation phases. Sorting determines when a request is served, thus it has an impact on its queuing time. The allocation phase contributes both to queuing and actual execution times. Depending on allocation granularity [8], a request might need to wait for a number of resources to be available before occupying them, thus increasing – albeit indirectly – the queuing time. The execution time is directly related to the allocation algorithm and to the workload characteristics.

In this work we decouple request sorting from allocation:¹ our scheduler maintains the request ordering, as imposed by an external component, and only focuses on resource allocation. Sorting can be simply based on arrival times (which amounts to implement a FIFO queuing discipline), or can use additional information, such as request size (thus implementing a variety of size-based disciplines).

Overall, we optimize request turnaround times through careful resource allocation, and design an algorithm that strives at allocating all available cluster resources, by serving the

¹This approach is similar to the one used in the SLURM scheduler [32], where the order of the pending jobs is given by an external, pluggable, component, and the scheduler processes the jobs following that order.

least number of requests at a time. Intuitively, by "focusing" resources to few requests, we expect their execution times to be small. Consequently, queued requests also enjoy smaller wait times, because resources are freed more quickly.

B. Algorithm Details

Although we support preemptive scheduling policies, to simplify exposition, we first consider the case with no preemption: resources assigned to a request can only increase, and a new request can be placed, at most, at the head of the waiting line, depending on the sorting component. We stress that the output of our scheduling algorithm is a *virtual assignment*, *i.e.*, the mechanism to physically allocate resources according to the computed assignment (core and elastic components for running applications) is separate from the scheduling logic, and considered as an implementation detail.

Our resource allocation procedure is called REBALANCE, and it is triggered by two events: request arrivals and departures – see Algorithm 1, ignoring highlighted lines. When a new request arrives (procedure OnRequestarrival), the resource assignment is done only if such a request is placed at the head of the waiting line and there are unused resources that are sufficient for running its core components. When a request is completed (procedure OnRequestDeparture), the released resources are always reassigned.

The scheduler maintains two ordered sets: the requests waiting to be served (\mathcal{L}) , and the requests in service (\mathcal{S}) . Each request req needs req.C core components and req.E elastic components; depending on the allocation, request req is granted $0 \leq req.G \leq req.E$ elastic components. The core of the procedure REBALANCE (lines 27-30) operates as follows: each request req in the serving set \mathcal{S} has always at least req.C resources assigned. Excess resources are assigned to the requests in \mathcal{S} following the request order. The scheduler assigns as many elastic components as possible to the first request, then to the second, and so on, in cascade.

Following the design guidelines, the set S should only contain the requests that are strictly necessary to use all the available resources. This is accomplished by the first part of the procedure REBALANCE (lines 17-21): a request is added to S if the current requests in S are not able to saturate the total resources (total, line 17). Note that we add a request to S only if there is room to allocate all of its core components.

C. Preemptive policies

We now consider preemptive policies: request arrivals can trigger (partial) preemption of running requests, e.g. if new requests have higher priority than that of the last request in service. In this case, the tuple describing a request also stores its priority, req.P. It is important to note that, in this work, the preemption mechanism only operates on elastic components of running applications, whereas core components (that are vital for an application) cannot be preempted.

The highlighted lines in Algorithm 1 show the modifications to the procedures ONREQUESTARRIVAL and ONREQUEST-DEPARTURE to support preemption. When a new request

Algorithm 1: Resource assignment procedures

```
procedure ONREQUESTARRIVAL(req)
          if req.P > S.tail.P then
 2
 3
                                      req_j.E then
                                 i \in S
 4
                      Insert(req, S)
                      REBALANCE()
 5
                else
 6
                      INSERT(req, W)
 7
 8
                INSERT(req, \mathcal{L})
 9
10
                if reg == \mathcal{L}.head and reg.C \leq avail then
                    REBALANCE()
11
12 procedure ONREQUESTDEPARTURE()
          while W.head.C + \sum req_j.C < total and (W \text{ not } \emptyset) do
                                       j \in S
14
          REBALANCE()
15
16 procedure REBALANCE()
          while \sum (req_j.C + req_j.E) < total and (\mathcal{L} \text{ not } \emptyset) do
17
                \begin{array}{l} req \leftarrow \mathcal{L}.head \\ \textbf{if } req.C + \displaystyle \sum_{j \in \mathcal{S}} req_j.C < total \textbf{ then} \\ & | \quad \text{INSERT(POP}(\mathcal{L}), \, \mathcal{S}) \end{array} 
18
19
20
                else
21
                 _ break
22
          avail \leftarrow total - \sum_{j \in \mathcal{S}} req_j.C
23
          forall the req \in \mathcal{S} do
24
25
            | req.G \leftarrow 0
          reg \leftarrow \mathcal{S}.head
26
          while avail > 0 and (req \text{ not NULL}) do
27
                req.G \leftarrow \min(req.E, avail)
28
29
                avail \leftarrow (avail - req.G)
               req \leftarrow req.next
30
```

arrives, if its priority is higher than the requests in service, we check if its core components can be allocated using the resources occupied by the elastic components of currently running requests. If so, we insert the request into the set S and call Rebalance. Otherwise, we insert the request into an auxiliary waiting line W, which is given priority when resources become available. Indeed, procedure Onrequest of the waiting requests in W, and we add to the set S as many of them as possible, considering solely the core components. In other words, requests in W have higher priority than those in L. Finally, the call of Rebalance assigns the remaining resources to the elastic components of high priority requests.

IV. NUMERICAL EVALUATION

A. Methodology

We evaluate our algorithm using an event-based, tracedriven discrete simulator developed to study the scheduler

Omega [8], which we extended² in order to make it work with applications, instead of low-level jobs and to use the concept of component classes. Our scheduler implementation supports a variety of policies -e.g., we support size-based disciplines in the family of SMART policies [33], where we assume application size information to be known a-priori: we present results for the FIFO and the shortest job first (SJF) policies, which further optimizes system responsiveness. Our implementation first obtains a "virtual assignment" with Algorithm 1, then fulfills it by allocating resources accordingly, which happens instantaneously. Additionally, we have implemented a baseline solution, consisting of a rigid scheduler that does not distinguish component classes, which is representative of current cluster management systems. In our simulations, we consider two-dimensional resources, including definitions of CPU and RAM requirements. We would like to stress that the "virtual assignment" can take into consideration other constraints as well (e.g., GPU).

Our scheduler currently accepts **application workloads** of two kinds. The first is **batch applications**, that take from a few seconds to a few days to complete: these are delay-tolerant applications, with a very simple life-cycle. Core components must first start to produce useful work, by executing user-defined jobs that are "passed" to the application; eventually, elastic components can contribute to the application progress. Once the user programs are concluded, the application finishes, releasing resources occupied by its frameworks and components. The second is **interactive applications**, which involve a "human in the loop": these are latency-sensitive applications, with a life-cycle triggered by human activity. In this case, core components must start as soon as possible, to allow user interaction with the application (e.g., a Notebook).

For our performance evaluation, we use publicly available traces [22], [23], [34], [35], and generate a workload by sampling the empirical distributions we compute from such traces. First, we focus on batch applications alone, and simulate both *rigid* (e.g. TensorFlow) and *elastic* (e.g. Spark) variants: the label **B-R** represents rigid applications with only core components; the label **B-E** stands for elastic applications, with both core and elastic components. Then, we evaluate the benefit of preemption by complementing the above workload with (simulated) interactive applications. Batch applications are assigned a number ranging from a few to tens of thousands of components. Instead, interactive applications are smaller, and use up to hundreds of elastic components. The resource requirements of application components follow that of the input traces, ranging from few MB to a few dozens GB of memory, and up to 6 cores. Application runtime is generated according to the input traces, and range from a few dozen seconds to several weeks (of simulated time). Application inter-arrival times are drawn from the empirical distributions of the input traces, and exhibit a bi-modal distribution with fastpaced bursts, as well as longer intervals between application submissions. In summary, our workload consists of 80,000

²https://github.com/DistributedSystemsGroup/cluster-scheduler-simulator

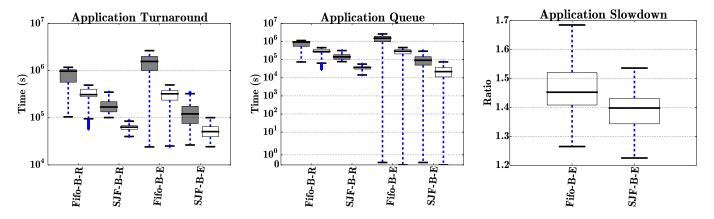


Fig. 2. Comparison of turnaround and queue time distributions, and application slowdown distributions for FIFO and SJF policies. White boxes (right box of every pair) corresponds to our flexible scheduler, gray boxes correspond to the baseline. *B-E* stands for batch elastic and *B-R* stands for batch rigid applications.

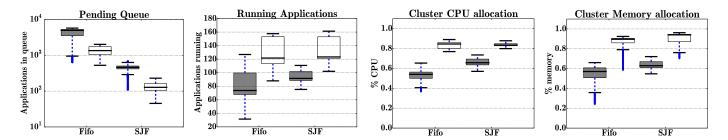


Fig. 3. Comparison of queues size for FIFO and SJF between our flexible scheduler and the baseline. The white boxes (right box of every group) correspond to our flexible algorithm, gray boxes to the baseline.

Fig. 4. Comparison of resource allocation distributions for FIFO and SJF policies, between our flexible scheduler and the baseline. White boxes (right box of every pair) correspond to our approach, dashed boxes to the baseline.

applications, with 80% batch and 20% interactive applications. Batch applications include 80% elastic and 20% rigid variants.

We simulate a cluster consisting of 100 machines, each with 32 cores and 128GB of memory. All results shown³ here include 10 simulation runs, for a total of roughly 3 months of simulation time for each run.

Finally, the metrics we use to analyze the results include: application **turnaround**, which allow to reason about the scheduling objective function, and **queuing time**, which is an important factor contributing to the turnaround time. Additionally, we measure the **queue sizes** that hold pending and running applications, and **resource allocation**, measured as the percentage of CPU and memory the scheduler allocates to each application.

B. Comparison with the baseline

We now perform a comparative analysis between our flexible scheduler and the baseline (see Section II-B), and start by disabling preemption: we omit interactive applications from the workload. Figure 2 (left) illustrates the most important percentiles (in a box-plot) of the distribution of turnaround times, where we compare two policies (namely, FIFO and SJF)

used by both the baseline and our scheduler. The benefits of our approach are noticeable, irrespectively of the scheduling discipline: the median turnaround is halved when compared to the baseline, indicating superior system responsiveness. Additionally, we observe the benefits of a size-based policy in further decreasing turnaround times. We note that our approach is beneficial for both rigid and elastic batch applications: Figure 2 (center) shows a box-plot of application queuing times, which contribute to their turnaround. With our approach, both kinds of applications spend less time waiting in a queue to be served. By differentiating classes of components, applications can execute as soon as enough resources to produce work are available. Finally, Figure 2 (right) focuses on application runtime: we report the slowdown computed as the ratio between the nominal application runtime (i.e., the time required for an application to complete in an empty system, with all application components allocated their requested resources) and the effective application runtime obtained with the simulation. Values above one indicate that applications run slower in a system absorbing a given workload when compared to applications running in an empty system. Overall, these results show that our scheduling approach does not impose a high toll on application runtime, while globally contributing to improved turnaround times.

Next, we support the general results discussed above with

³Note that we only report a small selection of all our experimental results: a comprehensive evaluation of several scheduling policies, along with a study on appropriate definitions of "application size" is available as a technical report [36]. In the report, we also provide more details on our workload.

additional details. Figure 3 shows the box-plots of the distribution of queue sizes, for both the pending and the running queues. Our approach induces a smaller number of applications waiting to be served, as well as a larger number of applications running in the system, compared to the baseline and across different policies. Indeed, our flexible scheduler achieves a better packing of applications, which means they can start sooner. Additionally, the benefits of a size-based discipline are clear: the number of applications waiting is almost one order of magnitude smaller compared to a FIFO policy, while the number of running applications is similar.

Finally, Figure 4 shows metrics from the cluster perspective: our approach (for both disciplines) induces a far better resource allocation compared to the baseline, achieving more than 20% gains in both CPU and RAM allocation.⁴

C. Preemption

We turn now our attention to the full workload we defined in Section IV-A, including *interactive* applications. Preemption is used when a high-priority, interactive application requires resources: this applies both to manually set priorities (e.g., in a FIFO policy) and to size-based priorities. In particular, we report results for the preemptive version of the SJF policy.

Figure 5 shows the most relevant percentiles of the distribution of application queuing times, grouped by application type (both cases of batch and interactive applications), with and without our preemption mechanism. Globally, preemption does not subvert the perceived system responsiveness. However, interactive applications under preemptive scheduling enjoy roughly two orders of magnitude less queuing times. Users do not wait for few dozens minutes but only few seconds, for their interactive application to start. As a consequence, elastic batch applications pay with more variability (but stable for the median case) in queuing times.

Since our simulator does not account for real work done by applications, the preemption mechanism does not have any effect on the work that has been done by preempted components. In practice, our current preemption mechanism would instead suppress work done by elastic services, if preempted. Studying new preemption primitives, e.g. by suspending Linux containers, is part of our research agenda: this is the main reason why our current prototype implementation lacks support for preemption.

V. IMPLEMENTATION: THE ZOE SYSTEM

Next, we describe Zoe⁵, the system we have built to materialize the concepts developed earlier.

Zoe allows defining *analytics* applications and schedule them in a cluster of machines. It is designed to run on top of an existing low-level cluster management system, which is used as a back-end to provision resources to applications. Raising

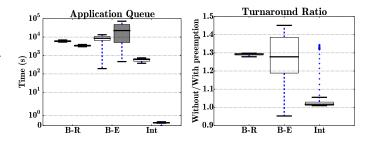


Fig. 5. On the left, comparison of queuing time distributions between scheduling with and without preemption. White boxes (left box of every pair) correspond to a *non-preemptive* system, gray boxes to our preemptive algorithm. On the right, turnaround ratio distributions between scheduling with and without preemption. *B-E* stands for batch elastic applications, *B-R* stands for batch rigid applications and *Int* is for interactive applications.

the level of abstraction to manipulate analytics application is beneficial for users and ultimately to the system design itself: application scheduling decisions can be taken with a small amount of state information, and do not happen at the same (extremely fast) pace as low-level task scheduling. Next we overview Zoe's design, and provide relevant details for the subject of this work.

Zoe applications. In Zoe, the concepts introduced in Section II take the form of simple JSON description files that follow a high-level configuration language (CL) to specify applications, frameworks and components with their classes (core or elastic), resource reservations and constraints. The CL is simple and extensible: it aims at conciseness and, with framework templates, can be used by "casual" and "power" users [9].

The key aspect that determines the application type (batch, interactive, or any new type) is the way application life-cycle is managed. This is determined by a flexible attribute, reminiscent of a "command line", which allows passing runtime configuration options, user-defined arguments and environment variables, as well as setup and cleanup procedures. For application design, the "command line" attribute requires minimal knowledge of the frameworks that constitute an application. As an example of the simplicity and effectiveness of the Zoe CL, building a batch application for the distributed version of TensorFlow [25] only requires tens of lines of CL. The most important attribute is the "command line", which is required to run a TensorFlow program, i.e., python \$TF_PROGRAM \$PS_HOSTS \$WK_HOSTS program-args. Environment variables are appropriately handled by Zoe, including information unknown at scheduling time (e.g., host names).

A note on application failures is required. Any failure of an elastic component is practically harmless, whereas core component failures imply application failure. An area of future work is to exploit failure tolerance mechanisms available from some back-ends (e.g., Kubernetes) to steer application-level failure tolerance modes.

Zoe back-ends. The main design idea of our system is to hide the complexities of low-level resource provisioning from application scheduling and exploit an existing cluster management system, for which many alternatives exists. Currently,

⁴Allocation is different from utilization: the simulator does not account for real application execution, so we cannot report utilization figures.

⁵Zoe, https://zoe-analytics.eu/, was conceived in August 2015, named after the biggest container boat in the world, which, has touched sea [37] in the same period of time. In this work, we omit several implementation details that stem from our continuous effort to extend Zoe.

Zoe builds on top of Docker Swarm [21], and uses it to achieve a series of objectives we list below:

- Orchestration: Zoe interacts with all the machines in a cluster using the Docker orchestration API (known as Swarm [21]), which governs the behavior of the Docker engine [38] deployed in each machine. Thus, Zoe manages to distribute the necessary binaries for the components of an application that is scheduled for execution, their configuration, life-cycle, and provisioning.
- Dependency management: Zoe applications materialize as a series of Docker images, which contain all dependencies and external libraries required for an application to run. Zoe applications can be built from community-provided or custom Docker images of existing frameworks.
- Resource isolation: framework components specified in an application run in Linux containers, which are managed by a Docker engine. We also use the Docker engine to achieve memory allocation, whereas CPU partitioning is left to the machine OS. This means, we have a one dimensional packing problem.
- Resource matching: application descriptions include resource constraints. When an application is scheduled for execution, Zoe instructs the back-end to adhere to component constraints when provisioning the relevant Docker images with framework binaries, as determined by the virtual assignment obtained by Algorithm 1.
- Naming and networking: the services for application components to cooperate in producing useful work, and to interact with the outside world are an important aspect to consider when choosing an appropriate back-end for Zoe. We use Docker networking, but we also have developed our own service discovery mechanism to allow a more flexible application configuration and deployment.

Zoe architecture. Although Zoe is separated in several modules, it does not require any cluster-wide installation, because it uses its back-end to interact with the cluster.

The Zoe *master* polls a high-fidelity view of the cluster state through its back-end, whenever the scheduler is triggered, and stores it into a *state store*, backed by a PostgreSQL database. The state store also holds applications state, which is modeled as a simple state-machine. Because Zoe handles high-level objects (applications), the strain on the system is minimal: the rate of scheduling decisions scales well even with heavy workloads. The virtual assignment procedure avoids *application interference* by construction because it considers requests in sequence, according to their priority. The virtual assignment is imposed on the back-end, using its API.

The Zoe *client API* handles REST calls that mutate the system state, or that can be used to monitor the system behavior. Command-line and web interfaces allow users and administrators to interact with the system and the cluster.

The Zoe *scheduler* implements the algorithm described in Section III. When an application is submitted, the Zoe master creates an entry in the application state store, and adds it to a *pending queue*. Our system allows plugging several *scheduling policies* to manage the pending queue, ranging

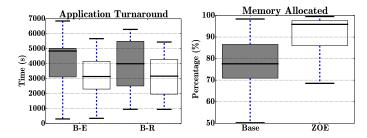


Fig. 6. Comparison of turnaround time distributions using the FIFO discipline. White boxes (right box of every pair) correspond to the second generation of Zoe that implements our algorithm. *B-E* stands for batch elastic and *B-R* stands for batch rigid applications.

from simple to sophisticated size-based policies. Such policies determine which application is granted "access" to cluster resources: to this end, the scheduler uses the cluster state store to simulate possible deployments before accepting an application. Framework components underlying an application are scheduled according to their type. The scheduler strives at making sure the application selected for execution can make progress as soon as resources are allocated to it. The Zoe *monitoring* module uses the Docker event stream to update the state of each application component running in the system.

Currently, the Zoe system supports a naive *preemption mechanism*: entire applications can be killed upon a command. The finer strategy described in Section III and Section IV is currently under development.

Finally, although Zoe supports many data sources and sinks, we report experiments using a HDFS cluster to store input data to applications, and CEPH volumes to store application-specific logs.

VI. EXPERIMENTS WITH ZOE

Our goal now is to perform a comparative analysis of two generations of Zoe: the first, implementing a rigid scheduler, as for the baseline, the second with the flexible scheduler we present here. In our experiments, we replay the exact same workload trace for both generations. Each trace takes about 3 hours from the first submission to the last one. During our experiments, no other user was allowed to submit jobs to Zoe. **Workload.** We use two representative batch application templates, including: 1) an elastic application using the Spark framework; 2) a rigid application using the TensorFlow framework. Following the statistical distribution of our historical traces, we set our workload to include 80% of elastic and 20% of rigid applications, for a total of 100 applications. Application inter-arrival times follow a Gaussian distribution with parameters $\mu = 60$ sec, and $\sigma = 40$ sec, which is compatible with our historical data. More specifically, using the elastic application templates, we run two use cases. First, an application to induce a random-forest regression model to predict flight delays, using publicly available data from the

⁶Additional details about our applications and workloads can be found in [36]. The first generation of Zoe has been in use for more than one year at Eurecom, offering analytics-as-a-service to our data scientists and students.

US DoT.⁷ Second, a music recommender system based on alternating least squares algorithm, using publicly available data from Last.fm⁸ Both applications have 3 core components, the first one also has 32 elastic components of 16GB of RAM each, the second one has 24 components, 8GB each. Instead, using the rigid application template, we train a deep Gaussian Process model [39], and use both a single-node and a distributed TensorFlow program, requiring 1 and 10 workers (and 5 parameter servers) each with 16GB of RAM.

Experimental setup. We run our experiment on a platform with ten servers, each with two 16-core Intel E5-2630 CPU running at 2.40GHz (total of 32 cores with hyper-threading enabled), 128GB of memory, 1Gbps Ethernet network fabric and ten 1TB hard drives. No GPU-enabled machines are available in our platform, at the moment. The servers use Ubuntu 14.04, Docker 1.11 and the standalone Swarm manager. Docker images for the applications are preloaded on each machine to prevent container startup delays and network congestion. **Summary of results.** Using the FIFO scheduling policy, we compare the two generations of Zoe according to the

summary of results. Using the FIFO scheduling policy, we compare the two generations of Zoe according to the distributions of application turnaround times, as shown in Figure 6 (left). The behavior of the two systems indicate a clear advantage for our approach: the median turnaround times are 37% and 22% lower, for elastic and rigid applications respectively. Note also that the tails of the distributions are in favor of our approach.

Overall, the new generation of Zoe that implements the flexible scheduler is more efficient, with a 20% improvement, in allocating and packing applications, as illustrated in Figure 6 (right), where we show the ratio of the distribution of allocated over available resources.

Finally, we present results concerning a low-level metric that measure the application $ramp-up\ time,\ i.e.$, the time it takes for applications scheduled for running, to receive their allocations and start producing work. Zoe achieves a container startup time, including placement decisions, of $0.90\pm0.25ms$. Fulfledged applications, made by several containers, only take few seconds to start, which is a compelling property, especially when compared to existing solutions such as Amazon EMR.

VII. RELATED WORK

We organize related work in three groups: (i) existing, mature systems ("competitors"), (ii) recent works in the systems research, and (iii) works on scheduling at the task level.

Many "competitor" systems have been designed to cope with the problem of sharing cluster resources across a heterogeneous set of applications. For example, Yarn [19] and Mesos [7] have been among the first to enable multiple frameworks to coexist in the same cluster: these "two-level" schedulers improve over monolithic approaches to resource scheduling. Such systems deal with the scheduling of low-level processing tasks. More general approaches address the problem of clusterwide resource management: Omega [8], then Borg [9] (and

Kubernetes [20]) reason at the "container" level, and are optimized to achieve efficient placement of cluster resources. This latter includes a majority of *long-running services*. Additionally, container orchestration frameworks, such as Docker Swarm [21], also provide efficient solutions to the problem of scheduling containers. Our work relies on many of the above systems, and can use them as a back-end to support scheduling of high-level applications rather than provisioning low-level containers. Existing auxiliary deployment tools such as Aurora [40] and Docker Compose [41], do not address scheduling problems.

In the systems research literature, some system designs are based on ideas that can be "borrowed" to extend our system prototype and research scope. Koala-f [13] tackles dynamic resource allocation problems, similar to "idle" interactive applications. HCloud [12] allow users to express performance requirements rather than machine-level resource counts. This can be included in an application description, but it requires developing additional components, as done for example in Tarcil [17] and Paragon [14]. By focusing on a higher-level of abstraction, the focus of our work is to address a rather abstract scheduling problem: our implementation indicates that our ideas work in practice and also bring tangible benefits.

Finally, many works address the problem of low-level task scheduling. Such schedulers are designed to support a specific "data-flow" programming model, but many of their design choices can also be used at a higher level. For example, Tyrex [18] and HFSP [42], [43] are a sample of size-based schedulers. Quincy [15] and DRF [44] study max-min fair, task-level resource allocation, working on multi-dimensional resources. Although our prototype currently consider a one-dimensional packing problem, ideas presented in [44] can be extended to our work. Recently, schedulers supporting complex directed acyclic graphs representing low-level, parallel computations have also appeared: Graphene [45], addresses the problem of complex dependencies the various stages of the computational graph. The work in [46] indicates substantial improvements in terms of resource utilization thanks to worker queues. Bistro [10] employs a hierarchical model of data and computational resources, which enable efficient scheduling. Firmament [47] is a scalable centralized scheduler that uses a min-cost maxflow optimization approach. Issues related to scheduling scalability have been addressed through a distributed design, such as in Sparrow [16] and in Condor [11].

VIII. CONCLUSIONS

Efficient resource management of computer clusters has been a long-lasting area of research, with peaks of attention happening in conjunction to improvements in computing machinery, e.g. lately with cloud computing and big data. A new breed of cluster management systems, aiming at becoming "data-center operating systems", are currently been confronted with problems of efficiency and performance at scale.

Despite recent advances, there exists a gap between the goal of low-level resource management, and that of manipulating high-level, heterogeneous, distributed (analytic) applications

⁷http://stat-computing.org/dataexpo/2009/the-data.html

⁸http://www-etud.iro.umontreal.ca/~bergstrj/audioscrobbler_data.html

running in such cluster environments. In this paper we presented a first possible step to fill this gap, in the form of a new application scheduler that interacts with a cluster management back-end, to schedule and allocate resources to applications defined with a simple language and semantics. In addition to careful engineering, required to design and implement our system we call Zoe, our research identified a more fundamental problem, that required us to design a novel scheduling heuristic capable of manipulating composite applications, while contributing to system responsiveness.

We validated our algorithm to address our scheduling problem along two lines. We used a numerical approach to simulate large-scale deployments and workloads. We showed our scheduling algorithm to be highly effective in reducing turnaround times, in particular by reducing applications queuing times. Consequently, cluster resources were better allocated. In addition, we reported an overview of the evaluation of Zoe, that indicates superior performance and efficiency related to our flexible scheduling heuristic.

Our road-map includes the development of a method to redeem untapped resources from idle but running applications, which calls for a substantial rethinking of the resource reservation paradigm; the design and implementation of application fault tolerance mechanisms; and a long list of pending "tickets" stemming from our open-source Zoe project.

ACKNOWLEDGEMENTS

The research leading to these results has received funding from the EU commission in call H2020-644182, project "IOStack". This work was partially supported by the National Group for Scientific Computation (GNCS-INDAM).

REFERENCES

- [1] J. Dean *et al.*, "Mapreduce: simplified data processing on large clusters," *Communications of the ACM*, vol. 51, no. 1, pp. 107–113, 2008.
- [2] M. Isard et al., "Dryad: distributed data-parallel programs from sequential building blocks," in ACM SIGOPS Operating Systems Review, vol. 41, no. 3, 2007, pp. 59–72.
- [3] M. Zaharia et al., "Resilient distributed datasets: A fault-tolerant abstraction for in-memory cluster computing," in Proc. of the USENIX NSDI 2012.
- [4] D. G. Murray et al., "Naiad: a timely dataflow system," in Proc. of the ACM SOSP 2013.
- [5] X. Meng et al., "Mllib: Machine learning in apache spark," JMLR, vol. 17, no. 34, pp. 1–7, 2016.
- [6] M. Abadi et al., "Tensorflow: Large-scale machine learning on heterogeneous distributed systems," arXiv preprint arXiv:1603.04467, 2016.
- [7] B. Hindman et al., "Mesos: A platform for fine-grained resource sharing in the data center," in Proc. of the USENIX NSDI 2011.
- [8] M. Schwarzkopf et al., "Omega: Flexible, scalable schedulers for large compute clusters," in Proc. of the ACM EuroSys 2013.
- [9] A. Verma et al., "Large-scale cluster management at Google with Borg," in Proc. of the EuroSys 2015.
- [10] A. Goder et al., "Bistro: Scheduling data-parallel jobs against live production systems," in Proc. of the USENIX ATC 2015.
- [11] T. Tannenbaum et al., "Beowulf cluster computing with linux," 2002, ch. Condor: A Distributed Job Scheduler.

- [12] C. Delimitrou et al., "Heloud: Resource-efficient provisioning in shared cloud systems," in Proc. of the ACM ASPLOS 2016.
- [13] A. Kuzmanovska et al., "Koala-f: A resource manager for scheduling frameworks in clusters," in Proc. of the CCGrid 2016.
- [14] C. Delimitrou et al., "Paragon: Qos-aware scheduling for heterogeneous datacenters," in *Proc. of the ACM ASPLOS 2013*.
 [15] M. Isard et al., "Quincy: fair scheduling for distributed computing
- [15] M. Isard et al., "Quincy: fair scheduling for distributed computing clusters," in Proc. of the ACM SOSP 2009.
- [16] K. Ousterhout et al., "Sparrow: distributed, low latency scheduling," in Proc. of the ACM SOSP 2013.
- [17] C. Delimitrou et al., "Tarcil: Reconciling Scheduling Speed and Quality in Large Shared Clusters," in Proc. of the ACM SOCC 2015.
- [18] B. Ghit et al., "Tyrex: Size-based resource allocation in mapreduce frameworks," in Proc. of the CCGrid 2016.
- [19] V. K. Vavilapalli et al., "Apache hadoop yarn: Yet another resource negotiator," in Proc. of the ACM SoCC 2013.
- [20] "Kubernetes," http://kubernetes.io/.
- [21] "Docker Swarm," https://docs.docker.com/swarm/.
- [22] C. Reiss et al., "Heterogeneity and dynamicity of clouds at scale: Google trace analysis," in Proc. of the SoCC 2012.
- [23] "Google Public Traces," https://github.com/google/cluster-data.
- [24] "Spark," http://spark.apache.org/.
- [25] "TensorFlow," https://www.tensorflow.org/.
- [26] "Open MPI," https://www.open-mpi.org/.
- [27] M. Ragan-Kelley et al., "The jupyter/ipython architecture: a unified view of computational research, from interactive exploration to communication and publication." in AGU Fall Meeting Abstracts 2014, vol. 1.
- [28] K. Pruhs et al., "Online scheduling," Handbook of scheduling: algorithms, models, and performance analysis, pp. 15–1, 2004.
- [29] P.-F. Dutot et al., "Scheduling parallel tasks: Approximation algorithms," Handbook of scheduling: Algorithms, models, and performance analysis, pp. 26–1, 2004.
- [30] J. Sgall, "Online preemptive scheduling on parallel machines." 2015.
- [31] F. Pace et al., "Experimental performance evaluation of cloud-based analytics-as-a-service," in 9th IEEE International Conference on Cloud Computing, CLOUD, June 2016.
- [32] "Slurm workload manager," https://slurm.schedmd.com/.
- [33] A. Wierman et al., "Nearly insensitive bounds on smart scheduling," in ACM SIGMETRICS Performance Evaluation Review, vol. 33, no. 1, 2005, pp. 205–216.
- [34] J. Wilkes, "More Google cluster data," Google research blog, Nov. 2011, posted at http://googleresearch.blogspot.com/2011/11/ more-google-cluster-data.html.
- [35] C. Reiss et al., "Google cluster-usage traces: format + schema," Google Inc., Technical Report, Nov. 2011.
- [36] F. Pace et al., "Flexible scheduling of distributed analytic applications," arXiv:1611.09528, 2016.
- 37] "MSC Zoe," https://en.wikipedia.org/wiki/MSC_Zoe.
- [38] "Docker," http://www.docker.com/.
- [39] K. Cutajar et al., "Practical learning of deep gaussian processes via random fourier features," arXiv:1610.04386, 2016.
- [40] "Aurora," http://aurora.apache.org/.
- [41] "Docker Compose," https://docs.docker.com/compose/.
- [42] M. Pastorelli et al., "HFSP: size-based scheduling for hadoop," in Proc. of the IEEE BigData 2013.
- [43] M. Dell'Amico et al., "Revisiting size-based scheduling with estimated job sizes," in Proc. of the IEEE MASCOTS 2014.
- [44] A. Ghodsi et al., "Dominant resource fairness: Fair allocation of multiple resource types," in Proc. of the USENIX NSDI 2011.
- [45] R. Grandl et al., "GRAPHENE: packing and dependency-aware scheduling for data-parallel clusters," in Proc. of the USENIX OSDI 2016.
- [46] J. Rasley et al., "Efficient queue management for cluster scheduling," in Proc. of the ACM EuroSys 2016.
- [47] I. Gog et al., "Firmament: Fast, centralized cluster scheduling at scale," in Proc. of the USENIX OSDI 2016.